INFRASTRUCTURE ADVISORY BOARD

Paul Flower, Chair Neil Abramson, Secretary Casey Tingle, Vice Chair Elisa Speranza Bill Hammack Karen Raymond Chuck Morse

September 22, 2022 | 2:00 pm

Woodward Design+Build – 2nd Floor 1000 South Norman C. Francis Parkway, New Orleans, LA 70125

Via videoconference at: https://bcno-org.zoom.us/j/82687465249
Via teleconference at: 312.626.6799

Meeting ID: 826 8746 5249

AGENDA

- I. Call to Order
- II. Approval of Agenda
- III. Approval of Minutes
- IV. Approval of Quarterly Report
- V. Presentation of Agenda
- VI. Presentations:
 - A. Fair Share Agreement Update City of New Orleans
 - B. American Rescue Plans Act Funding Spending Plan City of New Orleans
 - C. Sewerage & Water Board of New Orleans Update
 - D. Drainage Consolidation Working Group Update
- VII. Public Comment
- VIII. Other Business
- IX. Adjournment

MINUTES OF THE REGULAR MEETING OF THE INFRASTRUCTURE ADVISORY BOARD July 14, 2022

The regular meeting of the Infrastructure Advisory Board (IAB) occurred on July 14, 2022 virtually via video and telephone conference and in-person on at Woodward Design+Build – 2nd Floor, 1000 South Norman C. Francis Parkway, New Orleans, Louisiana.

The following IAB members were present:

- 1. Paul Flower, Chair
- 2. Neil Abramson, Secretary
- 3. Karen Raymond
- 4. Elisa Speranza
- 5. Bill Hammack
- 6. Casey Tingle

REGULAR ORDER OF BUSINESS

The Chair called the meeting to order at 2:00 p.m.

<u>Presentations</u>

Eric Smith, city of New Orleans, provided an update on Fair Share Agreement ("Fair Share") revenues. As of July 1, 2022, the City transferred \$35.6M in one-time funds to the Sewerage & Water Board of New Orleans (SWBNO), which represents no change since the March 2022 IAB meeting. Smith explained tax collections, specifically the "Lost Penny", have seen a dramatic rebound this year, surpassing collections at the same time in 2019. Similarly, the Short-Term Rental Equalization and Local Privilege tax ("STR") has seen a great uptick in 2022. Notable Fair Share undertakings include: (1) hotel occupancy has increased and is keeping pace with 2019 numbers and city revenue has increased to meet or beat 2019 collections, representing a recovery from both COVID-19 and Hurricane Ida; and (2) the city of New Orleans Department of Public Works (DPW) continued expansion of its Maintenance Division for internal work with requisitions in process as of July 7, 2022 for a total of 82 positions across multiple divisions. Josh Hartley, acting director DPW, provided an update on the Downtown Development District's installation of permeable pavement in seven City corridors, explaining the RFP has been advertised as of July 2022 and vendor proposals are due by August 1, 2022. DPW hopes to have a contract underway by September, placing the construction timeframe in the summer of 2023.

Ghassan Korban, executive director, SWBNO, reported a total revenue of \$24M collected through May 2022. Expenditures related to Meter Reading Initiatives, SELA Algiers Drainage Project, SWBNO Strategic Plan development, Turbine 7 design, and Smart Metering Program (AMI) total approximately \$6.5M, with increased spending on Turbine 7 design and AMI. Korban shared updates on priority projects: (1) SWBNO Board of Directors selected and approved a vendor for installation of AMI, and a Notice to Proceed is expected to issue in August; (2) SWBNO Board of Directors has selected the manufacturer for the Turbine 7 design project; (3) the Asset Management Program is moving forward and SWBNO anticipates RFP and vendor selections in Q3/Q4 of 2022; (4) contractors plan to begin work on the Sycamore Filter Gallery in Q3 of this year; and (5) implementation of the Strategic Plan is underway with public-facing dashboards being created to reflect performance metrics as well as progress toward strategic goals set to launch in Q3. Korban shared updated projections through 2024

Korban updated the IAB on the work of the Drainage Consolidation Working Group ("Working Group"), stating the group met twice to date far and reached a consensus SWBNO should have full ownership of the city's entire drainage system. There are no legal impediments to consolidation. The Working Group also agreed the level of service is subpar and are developing a plan of how to improve the provision of this service. Finally, the Working Group discussed the importance of a stormwater management fee, acknowledging the city needs to take calculated measures to implement an equitable fee locally.

Proposed Resolution

The IAB requests the mayor and the New Orleans City Council utilize available funds to replenish the Infrastructure Maintenance Fund in the full amount it would have received from the Hotel Occupancy and Local Privilege tax had the monies not been redirected towards funding tourism promotion. Hammack moved to accept the resolution as written and Abramson seconded. The motion passed. Tingle abstained from the vote but expressed his support for the effort.

IAB Progress Report

Speranza explained as the IAB approaches its third year in existence, creating a report highlighting the progress made on critical projects felt relevant and important. She noted challenges still lie ahead and hopes the report serves as a document that is both optimistic and realistic as the community moves forward. Hammack added the projects being funded by the Fair Share Agreement often seem invisible to the public and hopes the progress report will provide a deeper understanding of what the SWNBO has accomplished, calling it a report card and a reminder credibility, responsibility, and transparency still rests with the leadership of SWBNO as they move forward with upcoming challenges. Speranza moved to have the report accepted and published to the community, Hammack seconded. The motion passed unanimously.

<u>Public Comment</u>

There was no public comment.

There being no further business, the meeting was adjourned 3:15 PM.

QUARTERLY REPORT OF THE

INFRASTRUCTURE ADVISORY BOARD

Third Quarter 2022

In accordance with its obligations under Executive Order LC 19-02 issued by Mayor LaToya Cantrell on August 6, 2019, and the Cooperative Endeavor Agreement between the City of New Orleans ("City") and the Sewerage and Water Board of New Orleans ("SWBNO") dated July 7, 2020, the Infrastructure Advisory Board ("IAB") respectfully submits this report of actions undertaken during the second quarter of 2022 and recommendations offered for the third and fourth quarters of 2022.

I. <u>IAB Meetings and Activities</u>

The IAB met once during the second quarter of 2022, convening on July 14, via in-person and videoconference. The complete meeting packet for the meeting is attached as Exhibit A, and full recordings of both meetings are available at:

https://www.swbno.org/BoardMeetings/MeetingVideo?link=https%3A%2F%2Fwww2.swbno.org%2Fmedia%2FInfrastructure+071422.mp4&name=Infrastructure+Advisory+Board&date=7%2F14%2F2022+2%3A00%3A00+PM

II. Status of One-Time Funds

The status of the Fair Share Agreement one-time funds is delineated in the City's presentation in connection with the September 22, 2022 IAB meeting attached to this report as Exhibit "B".

III. Status of Recurring Revenue Under the Fair Share Agreement

The status of each revenue stream of the Fair Share Agreement is delineated in the attached Exhibit "B".

IV. <u>IAB Project Recommendations for Use of Recurring Fair Share Agreement Funds</u>

Since its inception, the IAB has worked closely with SWBNO to identify the highest and best uses for recurring Fair Share Agreement funds, attempting to strike a balance between support for acute short-term needs and projects that will contribute to the longer-term sustainability of the system. The projects approved for funding utilizing Fair Share Agreement revenues are set forth in the document attached as Exhibit "C" and below:

A. Automated Metering Infrastructure (AMI) – The IAB recommended utilizing up to \$1,500,000 from the IMF to support AMI implementation, including the short-term engagement of supplemental meter readers, to provide more consistent, timely, and accurate customer billing. Phase 1 of the AMI project was meant to include a survey of the entire existing water meter infrastructure and determination of the proper scope

of the eventual AMI solution. Due to limited IMF proceeds, SWBNO downsized the scope of Phase 1, moving some aspects to Phase 2, to make the project more affordable in the near term. The rescoping resulted from SWBNO's efforts to identify which aspects of Phase 1 will generate the greatest benefits. SWBNO does not expect the rescoping to affect full AMI implementation, which is anticipated to cost approximately \$40 million.

The rescoped meter survey is complete, as is a business process analysis of all related SWBNO functions. The vendor implementation RFP was released in December 2021, and seven vendors responded. The SWBNO selection committee met in April and awarded the contract to Aquametric. SWBNO Board of Directors approved the award in May, and, after overcoming a bid protest, final contract negotiations are nearly complete.

Phase 2 – "Deployment" – is officially underway. The Smart Meter program management team is prioritizing increased staffing for community outreach, installation of a SWBNO-owned network for signal transmission, and ordering meters and equipment to get ahead of anticipated supply chain delays. The first round of installation is scheduled to begin in March 2023.

B. Master Plan – The IAB recommended utilizing up to \$500,000 from the IMF to support development of a Master Plan. The Master Plan constitutes the blueprint for SWBNO's long-term, comprehensive, integrated, sustainable vision for managing the City's water, sewer, and major drainage systems for years to come.

After a competitive proposal process, a contract for a Utility Strategic Plan—a critical step in the development of a comprehensive Master Plan—was awarded to a team led by Raftelis Financial Consultants, Inc. and approved by SWBNO Board of Directors on May 19, 2021. IAB Member Elisa Speranza served as a volunteer member of the evaluation committee.

Raftelis led an intensive and comprehensive process over the past six months that included SWBNO leadership, workforce, Board members, partner agencies and stakeholders. The strategic plan, which covers priorities, strategies and tasks for implementation over the next five years, was adopted by SWBNO Board of Directors in February. SWBNO leadership is sharing the plan with stakeholders and the community over the next several months. Implementation of strategic plan tasks began in earnest in Q2, including identification and tracking of goal-related performance metrics. A public-facing dashboard reflecting progress toward goals was unveiled at the SWBNO Strategy Committee meeting last month and will be the primary tool for metric tracking moving forward.

- C. Water Treatment Plant Sycamore Filter Gallery This high-priority project is part of an effort to upgrade many aspects of the Carrollton and Algiers water treatment plants, for which SWBNO is seeking federal funding from the Infrastructure Investment and Jobs Act as well as the Water Sector Commission. The notice to proceed on this contract was issued in late May and work is ongoing, despite some supply steel industry supply chain delays. The project is scheduled to be completed by the end of the year.
- D. SELA Algiers Drainage Project The IAB recommended utilizing \$1,030,625 from the IMF to support the Algiers drainage project. As previously reported, SWBNO is participating in a federally funded SELA construction project improving Algiers drainage canals and increasing stormwater storage during rain events. As part of the agreement with the U.S. Army Corps of Engineers, SWBNO paid 5% of the project costs up-front, amounting to \$1,030,625; this unlocked approximately \$25 million in additional funding from the federal government. As the Corps continues to receive federal funding for this project, SWBNO is obligated to pay the matching 5% up-front cost. The IAB approved an additional \$2,486,836 for that payment in the second quarter of 2021.
- E. Stormwater Fee Study The IAB recommended utilizing up to \$250,000 from the IMF to support a Stormwater Fee Study. A stormwater fee study would include a full analysis of the rate structure, assessment methodology, affordability, equity, incentives, and timing of a potential stormwater management fee. This study will allow for the design of an equitable, sufficient, and reliable recurring revenue source to support New Orleans' drainage infrastructure and the implementation of best management practices, including green infrastructure. At the behest and recommendation of the IAB and SWBNO, a group of dedicated business, civic, and community organizations have begun to work collaboratively on a plan to bring the stormwater management fee to fruition.
- F. Turbine 7 (T7) Solution As part of an ongoing effort to address chronic shortfalls of availability of power generation to support SWBNO operations, the IAB recommended utilizing up to \$4,000,000 from the IMF to support a procurement of a new turbine dubbed "T7."

T7, along with T6, will become the sources of backup power generation for the utility once the Entergy substation is constructed. In the meantime, T7 will replace the outdated steam turbine generators (T1 and T3) that are no longer reliable. Equipment, site preparation work, and installation of T7 is expected to cost approximately \$18 million to \$20 million. Funding for this project has been approved, and the environmental permitting process is complete. The RFP for equipment and installation

was released in December, and the selected vendor was approved by SWBNO's Board this spring. Design and integration work is underway.

Anticipated IAB Actions in the Coming Quarter

The IAB will continue to closely monitor Fair Share Agreement collections as well as the progress of recommended projects between meetings.

Attachments

Exhibit A – July 14 IAB Meeting Packet

Exhibit B – City of New Orleans Presentation to IAB

Exhibit C – Report of Revenue and Expenditures made pursuant to the CEA (R-079-2020) – Infrastructure Maintenance Fund



Infrastructure Advisory Board Meeting

City of New Orleans

September 22, 2022

Fair Share Agreement

2020 - 2022 Recurring Revenue Breakdown (as of 2/15/2022)

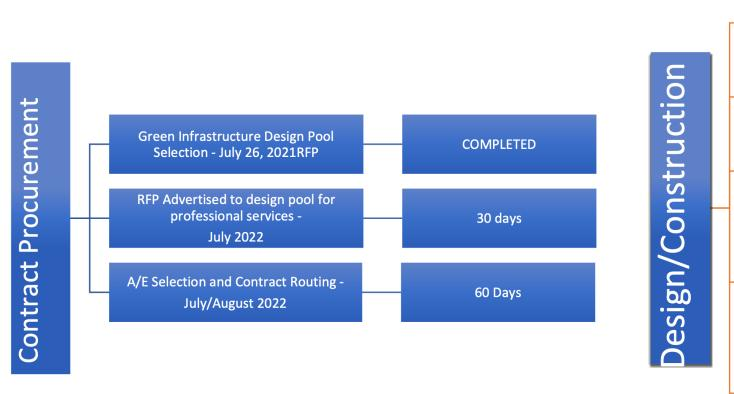
	2020 Total	2021					2021 Total	2022				2022 Total	
		SWB Lost Penny	SWB STR Equalization	DPW Lost Penny	DPW STR Equalization	NOCO STR Occupancy		SWB Lost Penny	SWB STR Equalization	DPW Lost Penny	DPW STR Equalization	NOCO STR Occupancy	
Jan	1,486,294	146,557	192,525	48,852	64,175	-	452,109	634,143	558,389	211,381	186,129	243,209	1,833,251
Feb	1,077,744	128,909	338,755	42,969	112,918	-	623,551	410,199	752,611	136,733	250,870	327,803	1,878,218
Mar	1,003,376	157,809	331,256	52,603	110,418	454,197	1,106,284	743,289	830,235	247,763	276,745	361,613	2,459,646
Apr	366,814	272,291	559,649	90,763	186,549	243,758	1,353,012	955,949	847,846	318,649	282,615	369,284	2,774,345
May	302,088	324,270	543,228	108,090	181,076	236,606	1,393,271	1,107,310	690,605	369,103	230,201	300,797	2,698,018
Jun	107,636	591,472	268,022	197,157	89,340	116,738	1,262,731						
Jul	89,956	425,648	612,350	141,882	204,116	266,712	1,650,710						
Aug	165,654	482,730	593,496	160,910	197,832	258,500	1,693,469						
Sept	151,422	308,495	59,260	102,831	19,753	25,811	516,152						
Oct	257,901	581,374	230,209	193,791	76,736	100,268	1,182,379						
Nov	378,478	830,770	75,640	276,923	25,213	32,945	1,241,492						
Dec	501,028	663,861	603,145	221,287	201,048	262,703	1,952,045						
Total	\$5,888,394	\$4,915,190	\$4,005,443	\$2,019,921	\$1,530,834	\$1,998,238	\$14,427,213	\$3,850,892	\$3,679,687	\$1,283,630	\$1,226,562	\$1,602,707	\$11,643,481
	James Oity of New Officialis												

Fair Share Agreement

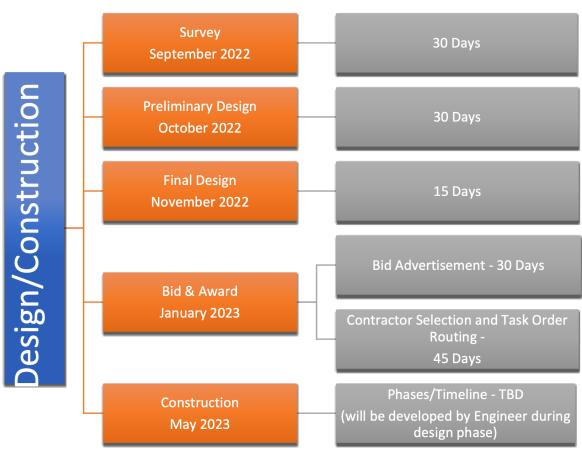
Outstanding/New Events

- Economic recovery on pace and seeing over all revenue for sales tax and hospitality-based revenues on pace or above 2019
- RCS Glitch being remedied from Revenue, should show one-time prior period adjustment this month
- Continuing discussions around agency responsibility for drainage.
- Continued Expansion of DPW Maintenance Division for internal work force. Requisitions for a total of 82 positions across multiple divisions.

DDD Infrastructure Update



City of New Orleans



Capital Outlay

Update on sequence of events

- Lower 9th Ward Green Infrastructure Project
 - Bond commission restored full \$250,000 in Priority 1 (had previously approved \$150,000 in July) and \$2,650,000 in Priority 5 funding for this project
- VA Building Rehabilitation
 - City has received architecture and engineering proposals for design of life safety upgrades to the building, preparing to move on to next steps.
 - 2022 regular session authorized \$2,000,000 in Priority 1 and \$8,000,000 in Priority 5 funding for this project



Infrastructure Advisory Board Meeting September 22, 2022

Sewerage & Water Board Updates Ghassan Korban, Executive Director



Infrastructure Maintenance Fund Status

Total Revenues through July 2022: \$26,819,615

> Revenues steady at approx. \$5M/quarter goal

Total Expenditures: \$6,938,690

➤Q3 expenditures:

Turbine 7 Design Contract - \$250,000

Smart Meter Program - \$40,000

Strategic Plan Implementation - \$20,000

Month	Revenue
January 2022	\$1,192,533
February 2022	\$1,162,811
March 2022	\$1,573,525
April 2022	\$1,803,796
May 2022	\$1,797,916
June 2022	\$1,531,207
July 2022	\$1,119,291



Priority Project Updates

- Smart Metering Program (AMI): Installation vendor selected and approved by Board. Deployment phase underway; anticipated first round of meter installation in March 2023.
- Turbine 7: Design, delivery, and installation on schedule.
- Sycamore Filter Gallery: Work has begun; completion in approx. 6 months.
- Asset Management Program: Moving forward, RFP planning in Q4 this year.
- Strategic Plan: Performance metric dashboard launched; implementation continues.

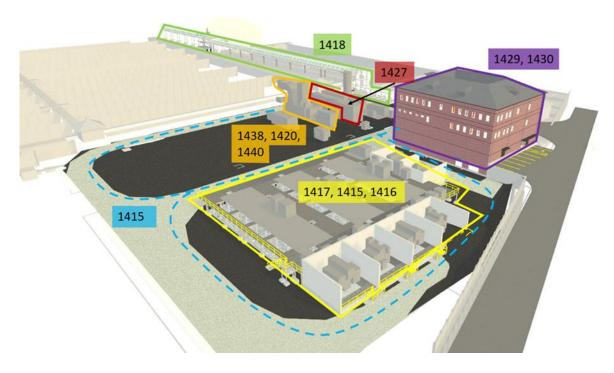




Projected Fair Share Spending Updates:

Seeking formal approval for:

- \$20M for use on West Power Complex in 2024
 - Approximately \$5M/quarter
 - Funds will enable team to encumber contracts for project elements where funding gaps exist after applying other sources (Capital Outlay, HUD earmark, system funds, etc)
 - Ex: \$40M total contract for full underground electrical wiring and equipment foundations



Report of Revenue and Expenditures made pursuant to the CEA (R-079-2020) Infrastructure Maintenance Fund September 2022

REVENUES

TOTAL REVENUES		\$26,819,615
8/24/2022	Infrastructure Maintenance Fund Receipt from City- July 22	1,119,291
7/15/2022	Infrastructure Maintenance Fund Receipt from City- June 22	1,531,207
6/13/2022	Infrastructure Maintenance Fund Receipt from City- May 22	1,797,916
6/1/2022	Infrastructure Maintenance Fund Receipt from City- April 22	1,803,796
4/14/2022	Infrastructure Maintenance Fund Receipt from City- Mar 22	1,573,525
4/14/2022	Infrastructure Maintenance Fund Receipt from City- Feb 22	1,162,811
2/16/2022	Infrastructure Maintenance Fund Receipt from City- Jan 22	1,192,533
2/22/2022	Infrastructure Maintenance Fund Receipt from City- Dec 21	1,267,007
2/4/2022	Infrastructure Maintenance Fund Receipt from City- Nov 21	906,411
' '	Infrastructure Maintenance Fund Receipt from City- Oct 21	811,584
11/23/2021	Infrastructure Maintenance Fund Receipt from City-Sept 21	367,756
	Infrastructure Maintenance Fund Receipt from City-Aug 21	1,076,227
9/29/2021	Infrastructure Maintenance Fund Receipt from City-July 21	1,037,999
' '	Infrastructure Maintenance Fund Receipt from City-June 21	859,495
	Infrastructure Maintenance Fund Receipt from City-May 21	867,499
	Infrastructure Maintenance Fund Receipt from City-April 21	831,941
	Infrastructure Maintenance Fund Receipt from City Mar 21	489,066
4/9/2021	Infrastructure Maintenance Fund Receipt from City Feb 21	467,665
	Infrastructure Maintenance Fund Receipt from City Jan 21	339,083
2/3/2021	Infrastructure Maintenance Fund Receipt from City Dec 20	375,772
1/21/2021	Infrastructure Maintenance Fund Receipt from City Nov 20	283,861
12/11/2020	Infrastructure Maintenance Fund Receipt from City Oct 20	193,427
11/18/2020	Infrastructure Maintenance Fund Receipt from City Sept 20	113,567
' '	Infrastructure Maintenance Fund Receipt from City Aug 20	124,241
9/16/2020	Infrastructure Maintenance Fund Receipt from City Inception	\$6,225,937

EXPENDITURES

TOTAL EXPENDITURES

7/24/2020 5% cash payment required to match current year federal funding for the SELA Program, due 8/1/2020

Pursuant to the third project participation agreement between the USACE and the local sponsor. The

initial Project Cooperation Agreement (PCA) was between the USACE and S&WB in 1997 and covered projects that were constructed prior to Hurricane Katrina. This agreement called for 75% federal/25% local funding, with the S&WB responsible for providing the local funding. The local funding may be provided as work in kind or cash payments, but a minimum of 5% of the project cost must be in cash \$1,030,625 Olameter Corporation Contract for Meter Reading Services for Contract Readers. August Thru 410,788 12/30/2020 December 2020 Olameter Corporation Contract for Meter Reading Services for Contract Readers. Revised September 2/22/2021 2020 Invoice 13,801

2/22/2021 Olameter Corporation Contract for Meter Reading Services for Contract Readers. January 2021 70,263

Raftelis Financial Consultants Contract for Consulting Services for Utility Strategic Planning. Invoices for 8/13/2021 July and August 2021 102,526

6/30/2021 5% cash payment required to match current year federal funding for the SELA Program 2,486,836

Thru Sept 22 Design costs related to the acquisition of Turbine 7 1,090,462 Thru Sept 22 Smart metering design and RFP 1,419,804 Asset Management assessment project for establishing a strategy for procurement and needs Thru Sept 22 assessment 50,000

Thru Sept 22 Raftelis Financial Consultants Contract for Consulting Services for Utility Strategic Planning. 263,585

Net Available Infrastructure Maintenance Fund Revenues for Approved Projects

\$19,880,925

\$6,938,690